

The Impact of BWCs in Correctional Facilities

August 22, 2023

Webinar Logistics



- Webinar is recorded
- Questions
- Webinar evaluation
- Resources



Welcome and Opening Remarks

Dr. Mike White, BWC TTA Co-Director, Arizona State University

This material was supported by Grant No. 2019-BC-BX-K001 awarded by the Bureau of Justice Assistance (BJA). BJA is a component of the U.S. Department of Justice Office of Justice Programs. Points of view or opinions contained herein do not necessarily represent the official position or policies of the U.S. Department of Justice.



Impact of BWCs in a Correctional Setting

Results from CNA's Evaluation in Loudoun County, VA

Dr. Brittany C. Cunningham

Dr. Bryce E. Peterson

This material was supported by Grant No. 2019-BC-BX-K001 awarded by the Bureau of Justice Assistance (BJA). BJA is a component of the U.S. Department of Justice Office of Justice Programs. Points of view or opinions contained herein do not necessarily represent the official position or policies of the U.S. Department of Justice.

Study Overview

- Prior BWC research in police settings
 - Reduced complaints, mixed results on uses of force
- Current study: Loudoun County Adult Detention Center
 - NIJ award (2018-75-CX-0019)
 - 12-month RCT
- Evaluation component
 - 1. Surveys of deputy perceptions
 - 2. Impact analyses of RTRs and injuries
 - 3. RTR investigations: BWCs vs. stationary cameras
 - 4. Cost-effectiveness analysis

Error rate by shift = 4.2%



12 Units Total

8 Housing units, Medical, Transportation, Intake, & Hallway

 $\overline{\Psi}$

Units randomly assigned to treatment or control each month

6 Units with BWCs

6 Units without

6 treatment units

+

6 control units

Χ

12 months

=

144 units for analyses

Deputy Perspectives

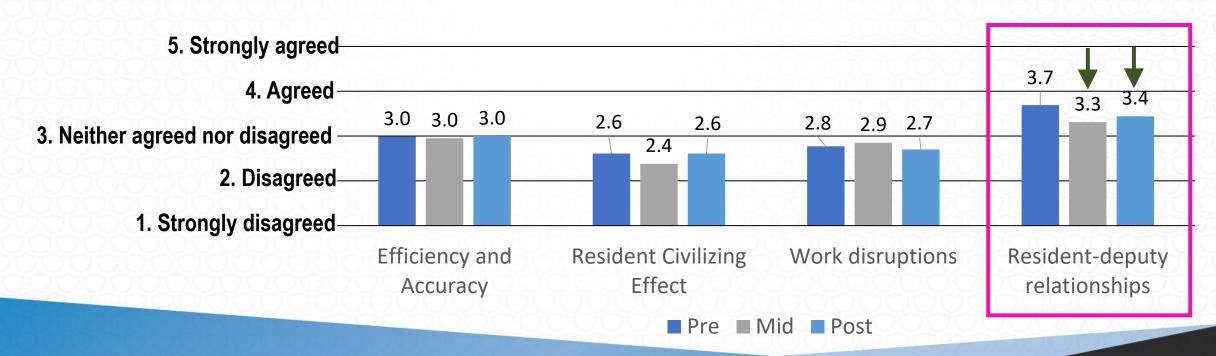
Deputy Perspectives



- Three deputy survey waves (124 eligible):
 - Pre-implementation (Sep 2020): 117 respondents
 - Mid-implementation (Jun 2021): 84 respondents
 - Post-implementation (Nov 2021): 87 respondents

Findings:

- Neutral or slightly negative perceptions
- Perceptions of relationships declined



Impact Analyses

Impact Analyses



- Administrative data: November 2020 to October 2021
- Outcomes
 - # monthly RTRs
 - # monthly resident injuries
- Analytic approach
 - Negative binomial regression
 - Interpretation: monthly count of outcome per unit, on average
- Unit-level controls
 - Max security, resident sex

Monthly RTRs, Per Unit



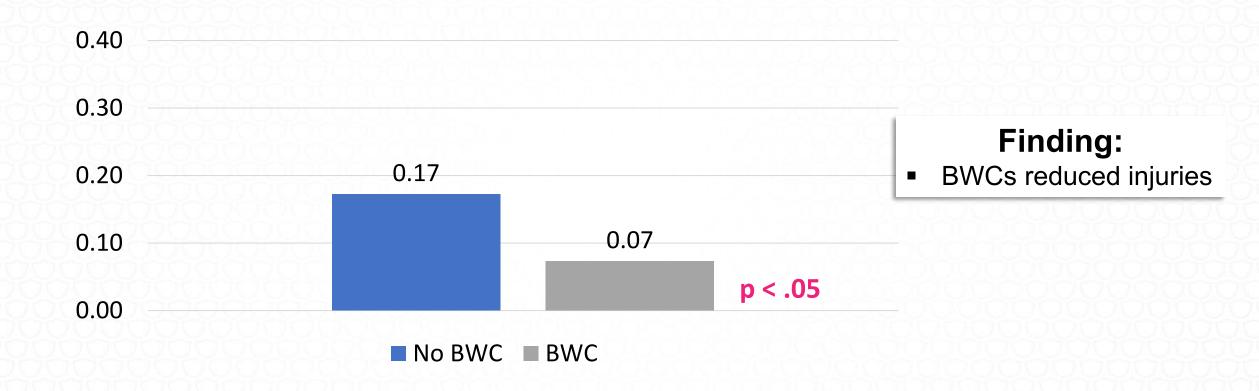


Finding:

BWCs reduced RTRs

Monthly Resident Injuries, Per Unit






RTR Investigations

Review of BWC and CCTV camera footage

RTR Investigation Footage Review



- Random selection of 13 RTR events
- Review of all BWC and CCTV footage of incident
 - Footage from 46 BWCs, 48 CCTV cameras
- Compared video quality, position and viewshed, audio, and investigative time/costs across the camera types.



Footage Review Findings

Complementary

audio and video

coverage of RTRs



Finding:

BWCs and CCTV cameras complement one another

Stationary cameras

- ✓ Overhead view
- ✓ Continuous, clear coverage of all general areas in the facility
- × Footage lacking detail
- × Limited footage in cells and other locations
 - Susceptible to visual barriers inside the facility(e.g., pillars, walls, etc.)
 - × No audio

BWCs

- ✓ First-person view of all events with deputies
 - ✓ Coverage in bathrooms, cells, showers, closets, etc.
 - ✓ Audio recording
 - BWC may fall off or produce limited footage due to deputy movement
 - View may be obstructed by residents or other deputies on scene
- × Must be activated













Cost Effectiveness

Cost Effectiveness



$$Cost - effectiveness\ ratio = \frac{Cost\ of\ LCADC's\ BWC\ program}{Unit\ change\ in\ outcome}$$

BWC Program Costs		Outcomes	
Equipment and startup	\$106,155		
Training	\$17,148	RTRs	Injuries
Personnel RTR Investigations	\$35,343	Prevented	Prevented
Total	\$158,647	27	8

Findings:

- \$5,875.80 → one prevented RTR
- \$19,830.82 → one prevented injury

Summary

Summary



- Promises
 - Reduce RTRs and injuries
 - Augment the use of CCTV cameras
- Challenges
 - Deputy perspectives
 - Staff-resident relationships
- Limitations
 - Single agency
 - Small study
 - Jail vs. prison



Perspectives from the Field

Captain David Wozniak, Loudoun County Adult Detention Center Major Jody Hatfield, Sandusky County
Mr. Ben Collins, Washington, DC Department of Corrections
Sheriff Paul Laney, National Sheriff's Association

This material was supported by Grant No. 2019-BC-BX-K001 awarded by the Bureau of Justice Assistance (BJA). BJA is a component of the U.S. Department of Justice Office of Justice Programs. Points of view or opinions contained herein do not necessarily represent the official position or policies of the U.S. Department of Justice.

THANKS!



Dr. Brittany C. Cunningham: cunninghamb@cna.org

Dr. Bryce E. Peterson: petersonb@cna.org

Panel Discussion



- Dr. Michael D. White, BWC TTA Co-Director, Arizona State University
- Robert C. Looney, Senior Management Analyst, San Antonio, TX Police Department
- Lt. Theodore Stroope, Des Moines, IA Police Department
- Kyle Carkhuff, Systems Administrator, Houston, TX Police Department

Audience Q and A

Resources:

BWC Toolkit - https://bja.ojp.gov/program/bwc BWC TTA website - https://www.bwctta.com/